

SSB SBL 80-12i (12V 80AH)

Specification

Nominal Voltage 12V 80.0AH **Nominal Capacity** (10hr / 20°C / 1.80 V/C) 10 hour rate (8.0A, 10.8V) 80.0Ah 5 hour rate (14.4A, 10.5V) 72.0Ah 1 hour rate (53.7A, 9.6V) 53.7Ah Fully Charged battery 68°F(20°C) Internal Resistance ≤6.5 mOhms Self-Discharge 3% of capacity declined per month at 20°C (average) SSB series batteries may be stored for up to 6 months at 68°F(20°C) and then a freshening charge is required. For higher temperatures the time interval will be shorter. Length (mm / inch) 350 / 13.8 167 / 6.57 Width (mm / inch) Dimension Height (mm / inch 179 / 7.05 179 / 7.05 Total Height (mm / inch) Approx. Weight (Kg / lbs) 22.5 / 49.6 Discharge: -20~50°C Operating Temperature Range Charge : -10~50°C (temporarily - see our manual) : -20~50°C Storage Max. Discharge Current 68°F(20°C) 750A(5s) Short Circuit Current 1900A Cycle use 2.40-2.45VPC Charge Methods: Maximum charging current 24.0A Constant Voltage Charge Temperature compensation -30mV/°C 68°F(20°C) Standby use 2.20-2.30VPC Temperature compensation -20mV/°C Life expectancy 10~12 years at 20°C with charge voltage 2.25V/cell



Applications

- Absorbent Glass Mat (AGM) technology for efficient gas recombination of up to 99% and freedom from electrolyte maintenance or water adding.
- Not restricted for air transport-complies with IATA/ICAO Special Provision A67.
- ♦ UL-recognized component.
- Can be mounted in any orientation.
- Computer designed lead, calcium tin alloy grid for high power density.
- ♦ Long service life, float or cyclic applications.
- Maintenance-free operation.
- Low self discharge.
- Case and cover available in both standard and flame retardant ABS.









Comform to: IEC60896-21&22 and/or IEC61427

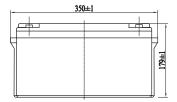
Discharge Constant Current (Amperes at 68°F20°C)										
End Point Volts/Cell	10min	15min	30min	45min	1h	3h	5h	10h		
1.60V	-	149	87.3	66.2	53.7	22.7	15.0	8.20		
1.65V	-	137	83.0	62.2	51.6	22.5	14.7	8.15		
1.70V	-	132	80.3	61.0	49.8	22.4	14.7	8.10		
1.75V	-	126	77.6	57.3	47.1	21.8	14.4	8.05		
1.80V	-	118	75.0	55.9	46.3	20.7	14.1	8.00		

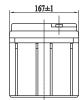
Discharge Constant Current (Watts at 68°F20°C)										
End Point Volts/Cell	10min	15min	30min	45min	1h	2h	3h	5h		
1.60V	-	258	165	124	98.6	56.5	42.5	27.9		
1.65V	-	250	157	122	97.8	55.3	41.1	27.4		
1.70V	-	246	151	117	93.8	53.7	40.4	27.0		
1.75V	-	232	149	114	92.3	53.0	39.9	26.8		
1.80V	-	218	146	111	88.5	51.4	39.0	26.4		

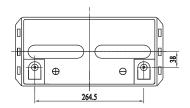
••••

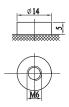
Updated: 13.02.2019

Dimensions

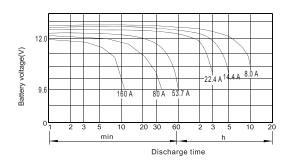




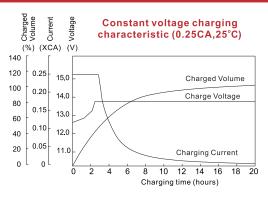




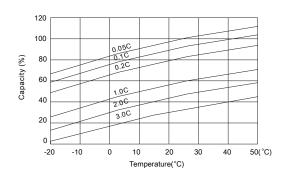
Discharge Characteristics



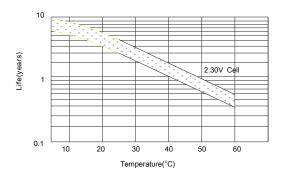
Float Charging Characteristics



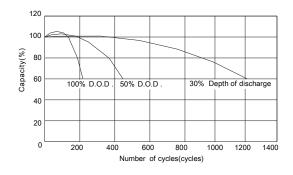
Temperature Effects in Relation to Battery Capacity



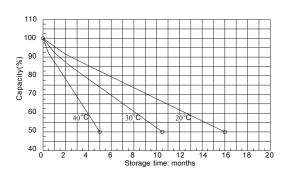
Effect of Temperature on Long Term Float Life



Cycle Life in Relation to Depth of Discharge



Self Discharge Characteristics



A No supplementary charge required (Carry out supplementary charge before use if 100% capacity is required.)

Supplementary charge required before use. Optional charging way as below: 1. Charged for above 3 days at limted current 0.25CA and constant volatge 2.25V/cell. 2. Charged for above 2 Obours at limted current 0.25CA and constant volatge 2.45V/cell. 3. Charged for 8~10hours at limted current 0.05CA.

Supplementary charge may often fail to recover the capacity.
The battery should never be left standing till this is reached.